

a quarterly report on single family residential real estate activity

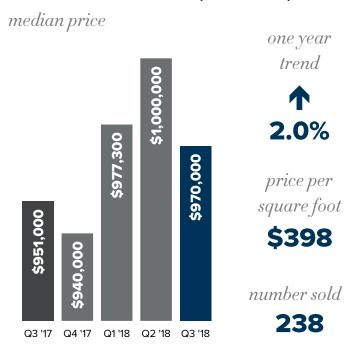


# Q3 EASTSIDE

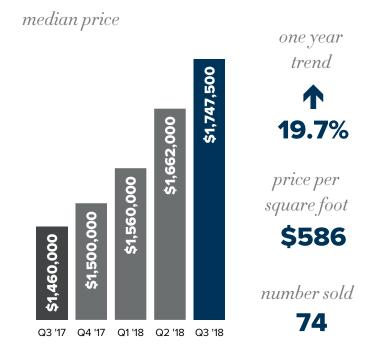


## quarterly report

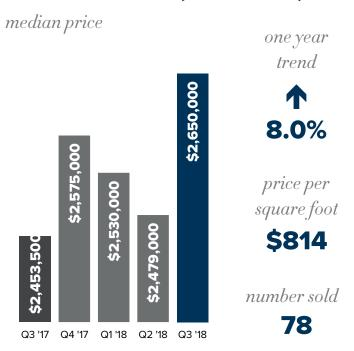
### **EASTSIDE SOUTH** (S of I-90)



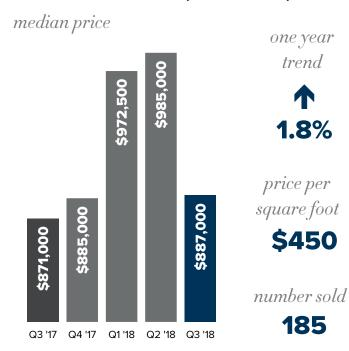
### **MERCER ISLAND**



### **WEST BELLEVUE (W OF 1-405)**



### **EAST BELLEVUE** (E of I-405)

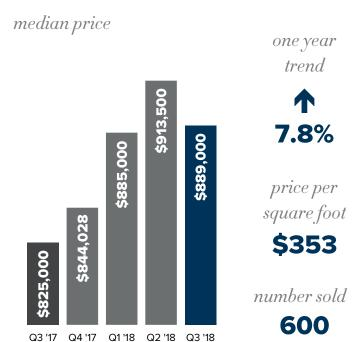


© Copyright 2018 Windermere Mercer Island. Information and statistics derived from Northwest Multiple Listing Service.

# Q3 EASTSIDE

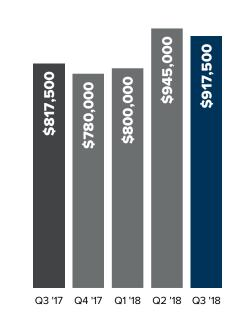
## quarterly report

### **EAST OF LAKE SAMMAMISH**



#### **REDMOND**





one year trend

12.2%

price per square foot

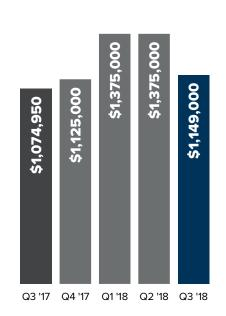
\$357

number sold

190

#### **KIRKLAND**

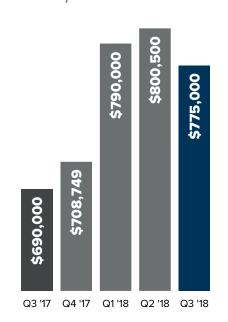
median price





### WOODINVILLE

median price



one year trend

12.3%

price per square foot

\$344

number sold

**531** 

© Copyright 2018 Windermere Mercer Island. Information and statistics derived from Northwest Multiple Listing Service.

### A savvy way to search

### HOMES & STATS ONLINE



Looking for real-time information on today's real estate market? If so, your search is over!

We publish weekly residential and waterfront reports, along with monthly and quarterly overviews, to **LocalinSeattle.com**, providing a summary analysis of what's happening each week in 18 different residential and condo micro-markets throughout Seattle, Mercer Island and the Eastside.

In addition to statistical data, you'll find resources for researching homes and neighborhoods, community profiles, maps, links and school data. And, you can search for every property listed for sale—by any real estate company on **WindermereMl.com**.







206.683.2725 | fax: 206.236.6038 cynthias@windermere.com | cynthiaschoonmaker.com